
Panasonic

INDUSTRY

Varistors (ZNR Surge Absorber) For thyristor protection

E type
J type



Varistors (ZNR Surge Absorber) for thyristors is especially designed to protect Thyristor power controllers and Thyristor power sources from high energy transient over voltages.

The ZNR is smaller in size and excellent in the clamping voltage characteristics as compared with a conventional selenium surge absorber.

Type E is for relatively low handling capacity of trans-former and Type J is for heavy duty use.

Features

RoHS compliant

Recommended applications

- Surge protection of thyristor power controllers
- Surge protection of thyristor power sources

Note: Ask our factory for product specification before use.

As for handling precautions and minimum quantity / Packing unit please see related information.

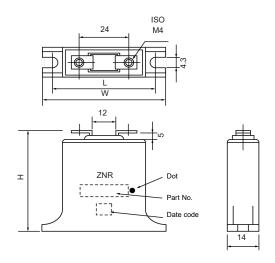
Ratings and characteristics (E type)

Operating temperature range : -40 to 85 ℃

● Storage temperature range : -40 to 110 °C

Part No.	voltage allowable cla		clam	mum nping age	Impulse life (2 ms, 10 ⁴ times)	Commutation surge ratio	
	(V)	ACrms(V)	DC (V)	V _{Ip} (V)	lp (A)	(A)	
ERZC20EK511P	498 to 542	242	342	760			1.45
ERZC20EK541P	523 to 560	264	373	785			1.40
ERZC20EK681P	630 to 678	330	467	950			1.35
ERZC20EK821P	788 to 848	412	583	1185	10	10	1.35
ERZC20EK911P	840 to 904	440	622	1265			1.35
ERZC20EK102P	945 to 1017	495	700	1425			1.35
ERZC20EK112P	1051 to 1181	550	775	1655			1.35
ERZC32EK511P	498 to 542	242	342	760			1.45
ERZC32EK541P	523 to 560	264	373	785			1.40
ERZC32EK681P	630 to 678	330	467	950			1.35
ERZC32EK821P	788 to 848	412	583	1185	20	20	1.35
ERZC32EK911P	840 to 904	440	622	1265			1.35
ERZC32EK102P	945 to 1017	495	700	1425			1.35
ERZC32EK112P	1051 to 1181	550	775	1655			1.35

Dimensions in mm (not to scale) (E type)



Unit : mm

Part No.	W	Н	L		
ERZC20EK□□□P	48±1	42±1	39±1		
ERZC32EK□□□P	60±1	55±1	51±1		

Ratings and characteristics (J type)

● Storage temperature range : -40 to 110 ℃

Part No.	Connection	Maximum allowable voltage		Maximum clamping voltage		Impulse life (2 ms, 10 ⁴ times)	Commutation surge ratio	Dimensions in mm			
		ACrms (V)	DC (V)	V _{Ip} (V)	Ip (A)	(A)	Surge ratio	Style	Α	В	С
ERZU11JP511			342		40	40	1.45	(1)	88	108	20
ERZU12JP511					70	70			104	124	
ERZU13JP511					95	95			121	141	
ERZU14JP511	Single	242		760	125	125			138	158	
ERZU15JP511					150	150			155	175	
ERZU16JP511					180	180			172	192	
ERZU17JP511					210	210			189	209	
ERZU11JP511B			_	760	40	40	1.45	(2)	120	140	189 239 20
ERZU12JP511B	Delta	242			70	70			169	189	
ERZU13JP511B		242			95	95			219	239	
ERZU14JP511B					125	125			260	280	
ERZU11JP541			373	785	40	40	1.40		88	108	20
ERZU12JP541					70	70		(1)	105	125	
ERZU13JP541					95	95			122	142	
ERZU14JP541	Single	264			125	125			139	159	
ERZU15JP541					150	150			156	176	
ERZU16JP541					180	180			172	192	
ERZU17JP541					210	210			189	209	
ERZU11JP541B	- Delta			785	40	40		(2)	121	141	20
ERZU12JP541B		264			70	70	1.40		171	191	
ERZU13JP541B		Della	204	_	700	95	95	1.40	(2)	221	241
ERZU14JP541B					125	125			270	290	

Ratings and characteristics (J type)

● Operating temperature range : -40 to 70 °C

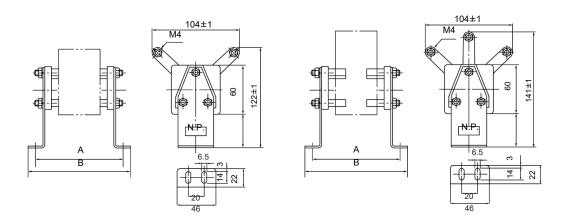
● Storage temperature range : -40 to 110 ℃

Part No.	Connection	Maximum allowable voltage			clamping	Impulse life (2 ms, 10 ⁴ times)	Commutation surge ratio	Dimensions in mm			mm		
		ACrms (V)	DC (V)	V _{Ip} (V)	lp (A)	(A)	surge ratio	Style	Α	В	С		
ERZU21JP102			. ,	. ,	40	40			102	122			
ERZU22JP102	Single				70	70			135	155	1		
ERZU23JP102					95	95	1.45		168	188	20		
ERZU24JP102		484	684	1520	125	125		(1)	199	219			
ERZU25JP102							150	150	_		230	250	
ERZU26JP102					180	180	-		261	281	ł		
ERZU21JP102B					40	40			166	186	_		
ERZU22JP102B	Delta	484	_	1520	70	70	1.45	(2)	261	281	20		
ERZU21JP112					40	40			103	123	+-		
ERZU22JP112					70	70	-		136	156	ł		
ERZU23JP112					95	95			169	189			
ERZU24JP112	Single	528	746	1570	125	125	1.40	(1)	200	220	20		
ERZU25JP112					150	150			232	252			
ERZU26JP112					180	180			264	284			
ERZU21JP112B					40	40			168	188	-		
ERZU22JP112B	Delta	528	_	1570	70	70	1.40	(2)	264	284	20		
ERZU21JP132F					40	40		-	149	169			
ERZU22JP132F					70	70	-		182	202	-		
ERZU23JP132F					95	95	_		214	234			
ERZU24JP132F	Single	660	933	1900	125	125	1.35	(1)	246	266	40		
	-						1				-		
ERZU25JP132F	-				150	150			278	298	-		
ERZU26JP132F					180	180			310	330			
ERZU21JP132H	Delta	660	_	1900	40	40	1.35	(2)	213	233	40		
ERZU22JP132H					70	70	-		309	329			
ERZU21JP162F	Single				40	40			150	170	-		
ERZU22JP162F					70	70			184	204			
ERZU23JP162F		Single	Single	825	1167	2375	95	95	1.35	(1)	218	238	40
ERZU24JP162F				-				125	125	-		252	272
ERZU25JP162F					150	150			286	306	1		
ERZU26JP162F					180	180			320	340			
ERZU21JP162H	Delta	Delta	Delta	825	_	2375	40	40	1.35	(2)	217	237	40
ERZU22JP162H					70	70	1.00	` ′	317	337			
ERZU21JP192F					40	40	-		152	172			
ERZU22JP192F	- Single				70	70	=		187	207			
ERZU23JP192F		Sinale	990	1400	2850	95	95	1.35	(1)	222	242	40	
ERZU24JP192F					125	125	-	,	257	277			
ERZU25JP192F		-					150	150	=		292	312	
ERZU26JP192F					180	180			327	347			
ERZU21JP192H	Delta	990	_	2850	40	40	1.35	(2)	222	242	40		
ERZU22JP192H					70	70		(-/	327	347			
ERZU21JP222F			1550		40	40	_		154	174	1		
ERZU22JP222F	Single	1100		3325	70	70	1.35	(1)	190	210	40		
ERZU23JP222F	Sirigie	1100			95	95		(' /	227	247			
ERZU24JP222F					125	125			264	284			
ERZU21JP222H	Delta	1100	_	3325	40	40	1.35	(2)	227	247	40		
ERZU31JP252F		T			40	40			167	187	_		
ERZU32JP252F	Single	1320	20 1867	3800	70	70	1.35	(1)	218	238	40		
ERZU33JP252F	Sirigie	1020	1007		95	95	1.55		269	289	40		
ERZU34JP252F					125	125			320	340	L		
ERZU31JP252H	Delta	1320	_	3800	40	40	1.35	(2)	266	288	40		

Dimensions in mm (not to scale) (J type)

Style (1)

Style (2)



Unit: mm

Minimum quantity / Packing unit										
Product	Series / Type		Part number	Minimum quantity / Packing unit	Packing quantity in carton	Carton (about) L×W×H (mm)				
"ZNR" Transient/surge	For tyristor	E type	ERZC□□EK□□□P	5	100	300×355×65				
absorbers	protection J type		ERZU□□JP□□□	1	_	160×420×185				

Part No., quantity and country of origin are designated on outer packages in English.

[※] Please contact local sales office about packing specifications.

Guidelines and precautions regarding the technical information and use of our products described in this online catalog.

- If you want to use our products described in this online catalog for applications requiring special qualities or reliability, or for applications where the failure or malfunction of the products may directly jeopardize human life or potentially cause personal injury (e.g. aircraft and aerospace equipment, traffic and transportation equipment, combustion equipment, medical equipment, accident prevention, anti-crime equipment, and/or safety equipment), it is necessary to verify whether the specifications of our products fit to such applications. Please ensure that you will ask and check with our inquiry desk as to whether the specifications of our products fit to such applications use before you use our products.
- The quality and performance of our products as described in this online catalog only apply to our products when used in isolation. Therefore, please ensure you evaluate and verify our products under the specific circumstances in which our products are assembled in your own products and in which our products will actually be used.
- Please ensure the safety by means of protection circuit, redundant circuit etc. in your system design in order to prevent the occurrence of life crisis and other serious damages due to the failure of our products.
- The products and product specifications described in this online catalog are subject to change for improvement without prior notice. Therefore, please be sure to request and confirm the latest product specifications which explain the specifications of our products in detail, before you finalize the design of your applications, purchase, or use our products.
- The technical information in this online catalog provides examples of our products' typical operations and application circuits. We do not guarantee the non-infringement of third party's intellectual property rights and we do not grant any license, right, or interest in our intellectual property.
- If any of our products, product specifications and/or technical information in this catalog is to be exported, the laws and regulations of the exporting country, especially with regard to security and export control, shall be observed.

<Regarding the Certificate of Compliance with the EU RoHS Directive/REACH Regulations>

- The switchover date for compliance with the RoHS Directive/REACH Regulations varies depending on the part number or series of our products.
- When you use the inventory of our products for which it is unclear whether those products are compliant with the RoHS Directive/REACH Regulation, please select "Sales Inquiry" in the website inquiry form and contact us.

Please note that we do not owe any liability and responsibility if our products are used beyond the description of this catalog or without complying with precautions in this catalog.





(P, J, G type) **Handling Precautions** (Surge absorber units) (For thyristor protection E, J type)

1. Safety precautions

In case that a Varistors (ZNR Surge Absorber) (hereafter referred to as the ZNR, or product name) is used, if an abnormality takes place because of peripheral conditions of the ZNR(material, environments, power source conditions, circuit conditions, etc. in equipment design), fire, electric shock, burn, or product failure may be occur. The precautions for this product are described below, understand the content thoroughly before usage. For more questions, contact us.

If there's any uncertainty/doubt/products safety items, please contact us. When a dogma shall be occurred about safety for this products, be sure to inform us rapidly, operate your technical examination.

2. Precautions to be strictly observed

2.1 Confirmation of performance ratings

Use the ZNR within its rated range of performance such as the Max. allowable voltage, withstanding surge current, withstanding energy, impulse life(surge life), average pulse power, and operating temperature range. If used outside the range, the ZNR can be degrade and have element fracture, which may result in smoking and ignition.

2.2 To avoid accidents due to unexpected phenomena, take the following measures

- · Across-the-line use
 - (1) When the ZNR is used across a line, put a current fuse in series with the ZNR.
 - (2) ZNR Surge Absorbers Type P has a built-in thermal fuse, however, since the breaking capacity is low (0.3A), put a current fuse in series with ZNR.
- · Use between line to ground
 - (1) If the case that the ZNR is used between a line to the ground, the short-circuit of the ZNR may not blow the current fuse because of grounding resistance, which may cause smoking and ignition of the ZNR's exterior resin.
 - As the measure against it, install an earth leakage breaker on the power supply side of the ZNR position. If no earth leakage breaker is installed, use a thermal fuse together wth a current fuse in series.
 - (2) If the case that the ZNR is used between a live part to metal case, an electric shock may develop at a shortcircuit of the ZNR; hence, ground the metal case to the ground or keep it from the human body.
- · In the event of fracture of the ZNR, its pieces may scatter; hence, put the case or cover of the set product in place.
- Do not install the ZNR near combustible substances(polyvinyl chloride wires, resin moldings, etc.). If it is difficult to do, install a nonflammable cover.
- 2.3 The live part shall be equipped with a protective cover for preventing electric shock.
- 2.4 If ZNR is shorted out and happen smoke or ignition, please cut provided current to ZNR immediately.

3. Application notes

3.1 Pay attention to the following items to avoid the shortened life and failure of the ZNR

3.1-1 Circuit conditions

- (1) Select a ZNR of which the maximum voltage including fluctuations in source voltage allows for the maximum permissible circuit voltage.
- (2) In cases that surges are intermittently applied at short intervals (for example, in the case that the voltage of the noise simulator test is impressed), do not cause them to exceed the ZNR's rated pulse power.
- (3) ZNR Surge Absorber Units for a power supply, use the specified power distribution system.
- (4) Turn off the breaker (or knife switch) built in ZNR Surge Absorber Units before conducting an insulation resistance test or withstand voltage test on the circuit to which the ZNR Surge Absorber Units is connected. For ZNR Surge Absorber Units that do not have a built-in breaker (or knife switch), remove them from the circuit and test.



3.1-2 Operating environments

- (1) The ZNR is designed and manufactured for application in general purpose electronic devices.
 - The ZNR shall not be exposed to the weather, except for usage inside unit.
- (2) Do not use the ZNR in places exposed to temperatures beyond the operating temperature range, such as places exposed to sunlight and vicinities of heating equipment.
- (3) Do not use the ZNR in places exposed to high temperatures and high humidity, such as places exposed directly to rain, wind, dew condensation, and vapor.
- (4) Do not use the ZNR in dusty and salinity environment and atmospheres polluted by corrosive gases, in liquids such as water, oil, chemical, organic solvent.

3.1-3 Processing conditions

- (1) Do not wash the ZNR by such solvents(thinner, acetone, etc.) as its exterior resin deteriorates.
- (2) Do not apply a strong vibration or shock (by falling, etc.) to the ZNR, cracking to its exterior resin and element may occur. and element may occur.
- (3) When coating the ZNR with resin(including molding), do not use such resin.
- (4) Do not bend the ZNR lead wires at the position close to its ZNR exterior resin, or apply external force to the position.
- (5) When soldering the ZNR lead wires, follow the recommended condition and do not melt the solder and insulating materials constituting the ZNR.
- (6) Keep the wiring of the ZNR as short and straight as possible.

3.1-4 Long-term storage

- (1) Do not store the ZNR under high temperature and high humidity. Store it indoor environment at a temperature up to 40 °C and at humidity below 75 %RH, and use it within two years.
 - Before using the ZNR that has been stored for a long period(two years or longer), confirm the solderability.
- (2) Avoid atmospheres full of corrosive gases (hydrogen sulfide, sulfurous acid, chlorine, ammonia, etc.).
- (3) Avoid direct sunlight and dew condensation.

3.1-5 Fall

Do not drop the product on the floor or other surfaces. Do not use a ZNR that has been dropped as it may be mechanically or electrically damaged.

3.1-6 Maintenance inspection

The ZNR replacement period is when the varistor voltage (V1mA) exceeds ± 10% from the initial value. Perform regular maintenance and check the varistor voltage.

4. Notices

- In cases that the ZNR is used in equipment (aerospace equipment, medical equipment, etc.) requiring extremely high reliability, ask us for selection of part No., and protection coordination, etc. in advance.
- There is possibility that the ZNR will unexpectedly smoke or ignite because of abnormal rise of the circuit voltage and invasion of excessive surge.
- To prevent that accident from spreading over the equipment and not to expand the damage, use multiplex protection such as the adoption of frame-retardant materials for housing parts and structural parts.
- We shall not be responsible for any failure or abnormality caused by the use of this product that deviates from the contents of this catalog or does not comply with the precautions.
- Package marking includes the product number, quantity, and country of origin. As a rule, country of origin should be indicated in English.

5. Applicable laws and regulations, others

- This product not been manufactured with any ozone depleting chemical controlled under the Montreal Protocol.
- Specified brominated flame retardants (including PBB (polybromobiphenyl) and PBDE (polybromodiphenyl ether)) are not intentionally used in the components of this product.
- This product comply with RoHS(Restriction of the use of certain Hazardous Substance in electrical and electronic equipment) (DIRECTIVE 2011/65/EU and 2015/863/EU).
 - *Exemption ZNR Surge Absorber Units (Part No. ERZAxxxxxxxxx)
- All the materials used in this part are registered material under the Law Concerning the Examination and Regulation of Manufacture, etc. of Chemical Substance.
- If you need the notice by letter of "A preliminary judgement on the Laws of Japan foreign exchange and Foreign Trade Control", be sure to let us know.
- These products are not dangerous goods on the transportation as identified by UN(United nations) numbers or UN classification.

6. Others

- As to the disposal of ZNR, check the method of disposal in each country or origin where the ZNR are incorporated in your products to be used.
- The technical information in this specification provides example of our products' typical operations and application circuit. We do not guarantee the non-infringement of third party's intellectual property rights and we do not grant any license, right or interest in our intellectual property.