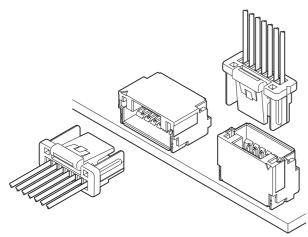


# NSH CONNECTOR

# 1.0mm pitch/Disconnectable Crimp style connectors



1.0mm pitch secure lock type connector. This low insertion force type connector realizes easier mating operation. The basic concept of the contact part of this connector is equivalent to the performance proven SHL connector.

- Secure locking structure
- Contact lock structure
- Prevention of contact deformation
- Clear engagement click sounds

# Specifications -

• Current rating: 1.0A AC, DC (AWG #28)

Voltage rating: 50V AC, DC
Temperature range: -25°C to +85°C

(including temperature rise in applying

electrical current)

• Contact resistance: Initial value/30m  $\Omega$  max.

After environmental testing/50m  $\Omega$  max.

• Insulation resistance: 100M  $\Omega$  min. • Withstanding voltage: 500V AC/minute

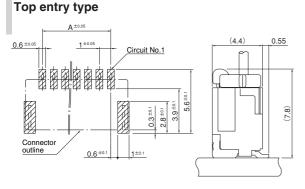
Applicable wire: Conductor size/AWG #32 to #28
 Insulation O.D./0.4 to 0.8mm

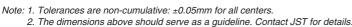
\* Compliant with RoHS.

\* Refer to "General Instruction and Notice when using Terminals and Connectors" at the end of this catalog.

\* Contact JST for details.

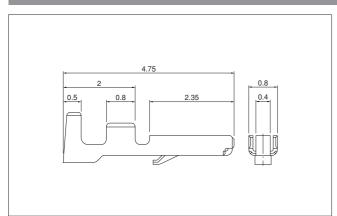
# PC board layout (viewed from component side) and Assembly layout





# Side entry type Connector outline O.6 ±0.05 O.8 (7.65) O.8 (7.65) O.8 (7.65) O.8 (7.65) O.8 (7.65)

# Contact



Model No.	Applica	ble wire	Insulation O.D.	Q'ty/	
	mm²	AWG#	(mm)	reel	
SSHL- 003T- P0.2	0.032~0.08	32~28	0.4~0.8	30,000	

## Material and Finish

Phosphor bronze, tin-plated (reflow treatment)

# RoHS compliance

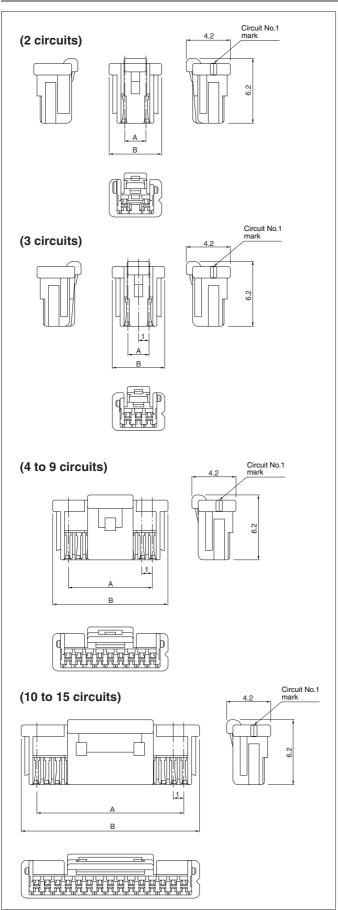
Contact	Crimping	Applicator			
Contact	machine	Crimp applicator	Dies	Crimp applicator with dies	
SSHL-003T-P0.2	AP-K2N	MKS-L-10-3	MK/SSH/L-003-02	APLMK SSH/L003-02	
		*MKS-SC	SC/SSH/L-003-02	APLSC SSH/L003-02	

Note: \*Strip-crimp applicator

Contact JST for applicable wires in case that it is not usable due to wire size.

# **NSH CONNECTOR**

# Housing



Circuits	Model No.	Dimensions (mm)		Q'ty /
		Α	В	bag
2	NSHR-02V-S	*2.0	*5.0	3,000
3	NSHR-03V-S	2.0	5.0	3,000
4	NSHR-04V-S	3.0	6.0	2,500
5	NSHR-05V-S	4.0	7.0	2,000
6	NSHR-06V-S	5.0	8.0	1,500
7	NSHR-07V-S	6.0	9.0	1,500
8	NSHR-08V-S	7.0	10.0	1,500
9	NSHR-09V-S	8.0	11.0	1,000
10	NSHR-10V-S	9.0	12.0	1,000
11	NSHR-11V-S	10.0	13.0	1,000
12	NSHR-12V-S	11.0	14.0	1,000
13	NSHR-13V-S	12.0	15.0	1,000
14	NSHR-14V-S	13.0	16.0	1,000
15	NSHR-15V-S	14.0	17.0	1,000

Material PBT, UL94V-0, natural

# RoHS compliance

Note: 2 circuits product is that the second pin of 3 circuits product is plugged up. (Between circuits 2.0mm pitch)

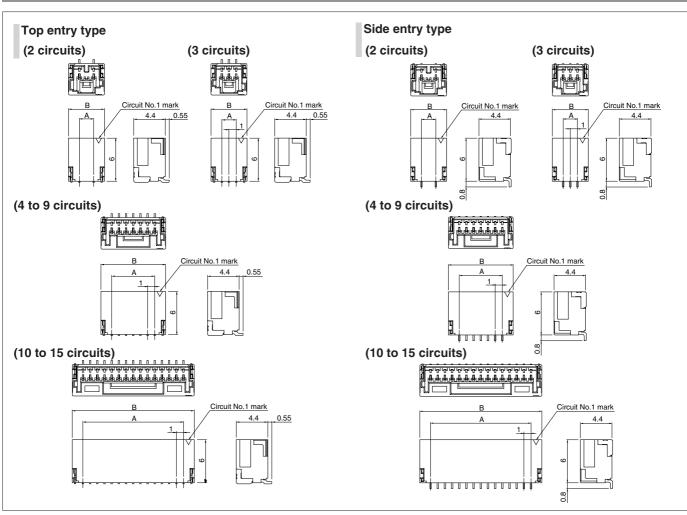
As the color identification, the following alphabet shall be put in the underlined part. For availability, delivery and minimum order quantity, contact JST.

# ex. NSHR-02V-S

S...natural Z...ivory TR...tomato red E...blue MG...moss green DH...dark gray LE...light blue K...black DPK...dark pink

# **NSH CONNECTOR**

# Shrouded header



# Top entry type

_	Dimensions (mm)				
Circuits	Model No.	Dimensions (mm)		Q'ty /	
		Α	В	reel	
2	BM02B-NSHSS-TBT	*2.0	*5.0	1,000	
3	BM03B-NSHSS-TBT	2.0	5.0	1,000	
4	BM04B-NSHSS-TBT	3.0	6.0	1,000	
5	BM05B-NSHSS-TBT	4.0	7.0	1,000	
6	BM06B-NSHSS-TBT	5.0	8.0	1,000	
7	BM07B-NSHSS-TBT	6.0	9.0	1,000	
8	BM08B-NSHSS-TBT	7.0	10.0	1,000	
9	BM09B-NSHSS-TBT	8.0	11.0	1,000	
10	BM10B-NSHSS-TBT	9.0	12.0	1,000	
11	BM11B-NSHSS-TBT	10.0	13.0	1,000	
12	BM12B-NSHSS-TBT	11.0	14.0	1,000	
13	BM13B-NSHSS-TBT	12.0	15.0	1,000	
14	BM14B-NSHSS-TBT	13.0	16.0	1,000	
15	BM15B-NSHSS-TBT	14.0	17.0	1,000	

# Material and Finish

Contact: Copper alloy, copper-undercoated, tin-plated (reflow treatment) Wafer: Polyamide, UL94V-0, natural

Reinforcement: Copper alloy, copper-undercoated, tin-plated (reflow treatment)

RoHS compliance This product displays (LF)(SN) on a label.

Note: 1. This products listed above are supplied on embossed-tape/with suction tape.

2. 2 circuits product is that the second pin of 3 circuits product is plugged up. (Between circuits 2.0mm pitch)

# Side entry type

	, ,,			
Circuits	Model No.	Dimensions (mm)		Q'ty /
		Α	В	reel
2	SM02B-NSHSS-TB	*2.0	*5.0	1,500
3	SM03B-NSHSS-TB	2.0	5.0	1,500
4	SM04B-NSHSS-TB	3.0	6.0	1,500
5	SM05B-NSHSS-TB	4.0	7.0	1,500
6	SM06B-NSHSS-TB	5.0	8.0	1,500
7	SM07B-NSHSS-TB	6.0	9.0	1,500
8	SM08B-NSHSS-TB	7.0	10.0	1,500
9	SM09B-NSHSS-TB	8.0	11.0	1,500
10	SM10B-NSHSS-TB	9.0	12.0	1,500
11	SM11B-NSHSS-TB	10.0	13.0	1,500
12	SM12B-NSHSS-TB	11.0	14.0	1,500
13	SM13B-NSHSS-TB	12.0	15.0	1,500
14	SM14B-NSHSS-TB	13.0	16.0	1,500
15	SM15B-NSHSS-TB	14.0	17.0	1,500

# Material and Finish

Contact: Copper alloy, copper-undercoated, tin-plated (reflow treatment)

Wafer: Polyamide, UL94V-0, natural

Reinforcement: Copper alloy, copper-undercoated, tin-plated (reflow treatment)

RoHS compliance This product displays (LF)(SN) on a label.

Note: 1. This products listed above are supplied on embossed-tape/without suction tape.

2. 2 circuits product is that the second pin of 3 circuits product is plugged up. (Between circuits 2.0mm pitch)

<For reference> As the color identification, the following alphabet shall be put in the underlined part. For availability, delivery and minimum order quantity, contact JST.

# ex. BM02B-NSHSS-TBT SM02B-NSHSS-TB

S...natural Z...ivory TR...tomato red E...blue MG...moss green DH...dark gray LE...light blue K...black DPK...dark pink