

date 08/05/2022

page 1 of 4

SERIES: TS14 | DESCRIPTION: TACTILE SWITCH

FEATURES

- 5~15 mm actuator
- · crimped pins
- through hole





SPECIFICATIONS

parameter	conditions/description	min	typ	max	units	
rated voltage		1		12	Vdc	
rated current		0.01		50	mA	
withstanding voltage	for 1 minute		250		Vac	
contact resistance	applying load of 2 times operating force at 5 Vdc, 10 mA			100	mΩ	
insulation resistance	at 100 Vdc for 1 minute	100			MΩ	
operating force	see force table					
actuator travel		0.25	0.35	0.45	mm	
operating temperature		-30		80	°C	
storage temperature		-40		90	°C	
life	rated load, 2 cycles/second, 1.5 times operating force 100 gf models 160 gf models 260 gf models	100,000 80,000 60,000			cycles cycles cycles	
vibration	10~55~10 Hz, 1.5 mm amplitude, 2 hours on each XYZ	YZ				
flammability rating	see material table					
RoHS	yes					

SOLDERABILITY

parameter	conditions/description	min	typ	max	units
hand soldering	for maximum 3 seconds			350	°C
wave soldering	for maximum 5 seconds			260	°C

PART NUMBER KEY

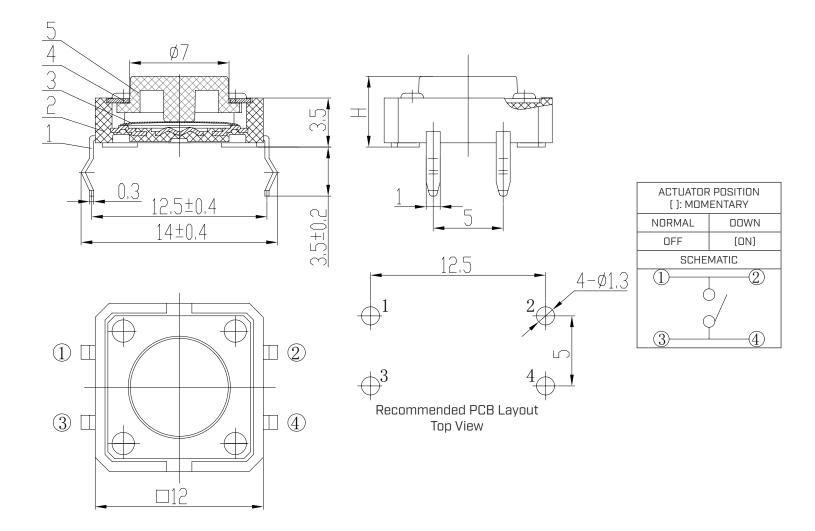
TS14 - 1212 - XX - BK - XXX - SCR - D

Actuator Height:
43 = 4.3 mm 80 = 8.0 mm
50 = 5.0 mm 90 = 9.0 mm
55 = 5.5 mm 100 = 10.0 mm
65 = 6.5 mm 120 = 12.0 mm
65 = 6.5 mm 140 = 14.0 mm
70 = 7.0 mm 150 = 15.0 mm

MECHANICAL DRAWING

units: mm tolerance: ±0.2 mm unless otherwise noted

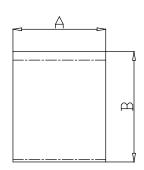
ITEM	DESCRIPTION	MATERIAL	PLATING/COLOR
1	terminals	brass	silver
2	housing	PA66 (UL94HB)	black
3	contacts	phosphor bronze	silver
4	cover	stainless steel	
5	stem	PA66 (UL94HB)	black

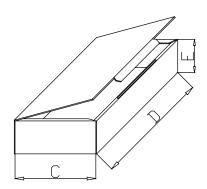


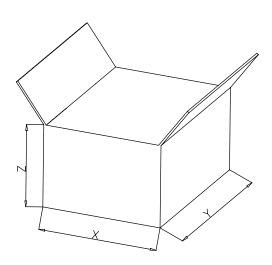
Operating Force Table				
Model	Press Force (gf)	Return Force (gf)		
100	100±30	>20		
160	160±50	>20		
260	260±50	>20		

PACKAGING

Packaging Table						
Actuator Height Models (mm)	Bag Size (AxB) (mm)	Bag QTY	Inner Box Size (CxDxE) (mm)	Inner Box QTY	Carton Size (XxYxZ) (mm)	Carton QTY
4.3~10.0	160 x 190	500	160 x 216 x 61	1,000	350 x 455 x 270	16,000
12.0~15.0	160 x 190	500	160 x 216 x 61	500	350 x 455 x 270	8,000







REVISION HISTORY

rev.	description	date
1.0	initial release	04/13/2022
1.01	logo, datasheet style update	08/05/2022

The revision history provided is for informational purposes only and is believed to be accurate.



CUI Devices offers a one (1) year limited warranty. Complete warranty information is listed on our website.

CUI Devices reserves the right to make changes to the product at any time without notice. Information provided by CUI Devices is believed to be accurate and reliable. However, no responsibility is assumed by CUI Devices for its use, nor for any infringements of patents or other rights of third parties which may result from its use.

CUI Devices products are not authorized or warranted for use as critical components in equipment that requires an extremely high level of reliability. A critical component is any component of a life support device or system whose failure to perform can be reasonably expected to cause the failure of the life support device or system, or to affect its safety or effectiveness.