V 4.7

Revised 7/22

Gen 2

Lab Grade ORP Probe

Reads ORP

Range -2000mV - 2000mV

Accuracy +/- 1mV

Response time 95% in 1s

Temperature range °C 1 – 99 °C

Max pressure 100 PSI

Max depth 70m (230 ft)

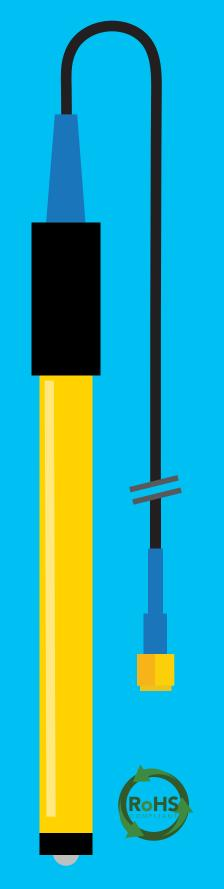
Connector Male SMA / Male BNC (Optional)

Cable length 1 meter

Internal temperature sensor No

Time before recalibration ~1 Year

Life expectancy ~2 Years




1980's — Today



Despite appearances THE KCl CREEP is really quite harmless.

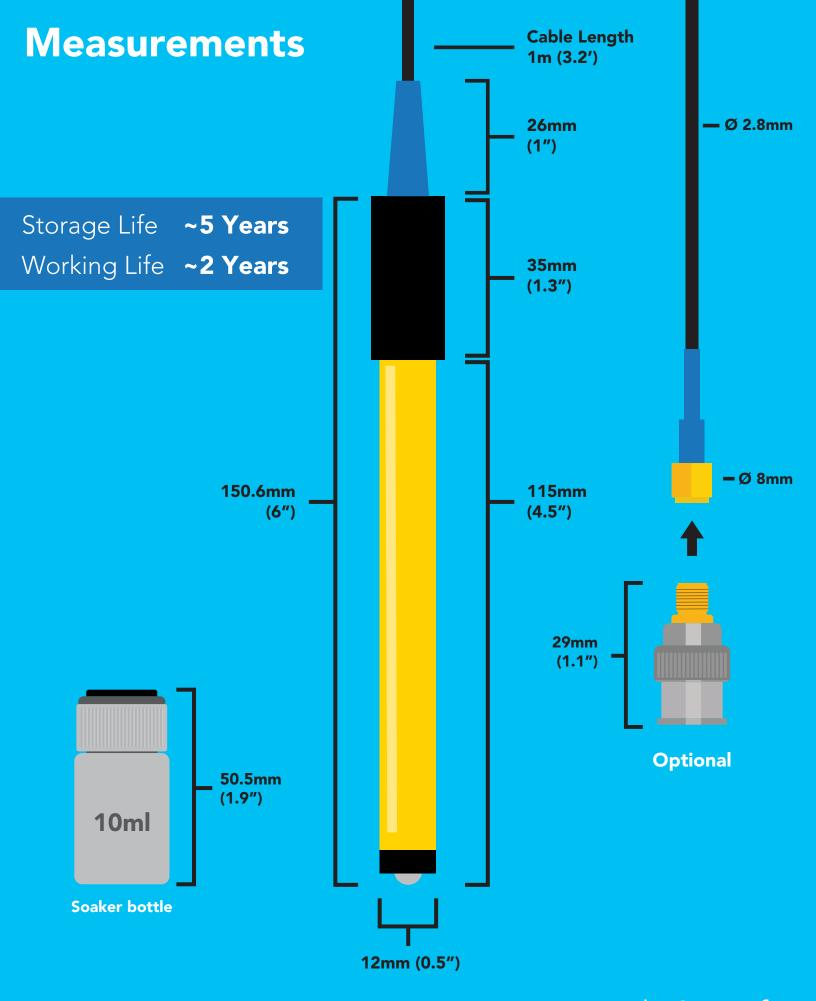
The white crystals
you may find on your electrode
are formed by potassium chloride (KCl)
from the electrode filling solution.
Rinse the KCl from the electrode
with distilled water and proceed as usual.



Decades later... KCl continues to behave the same way.

If you encounter the "KCI CREEP" rinse off your probe with water, and carry on. **Your probe is not damaged.**





Specifications

Max depth 70m (230 ft)
Cable length 1 meter
Weight 49 grams

Speed of response 95% in 1 second

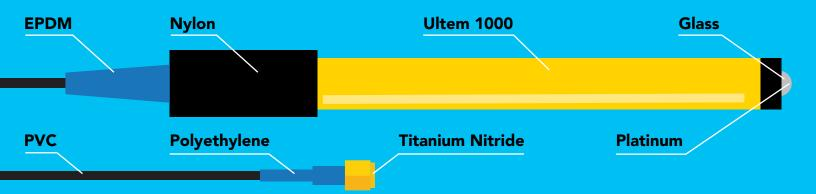
Dimensions 12mm x 150.6mm (0.5" x 6")

SMA connector Male

Sterilization Chemical only

Food Safe Yes

Materials



This ORP probe can be fully submerged in fresh or salt water, up to the SMA connector indefinitely.

Typical applications


- Standard lab use
- Field use
- Soil
- Samples containing heavy metals
- Hydroponics / aquaponics
- Beer, wine, alcohol, and food production



NSF/ANSI 51 Compliant

Food Safe

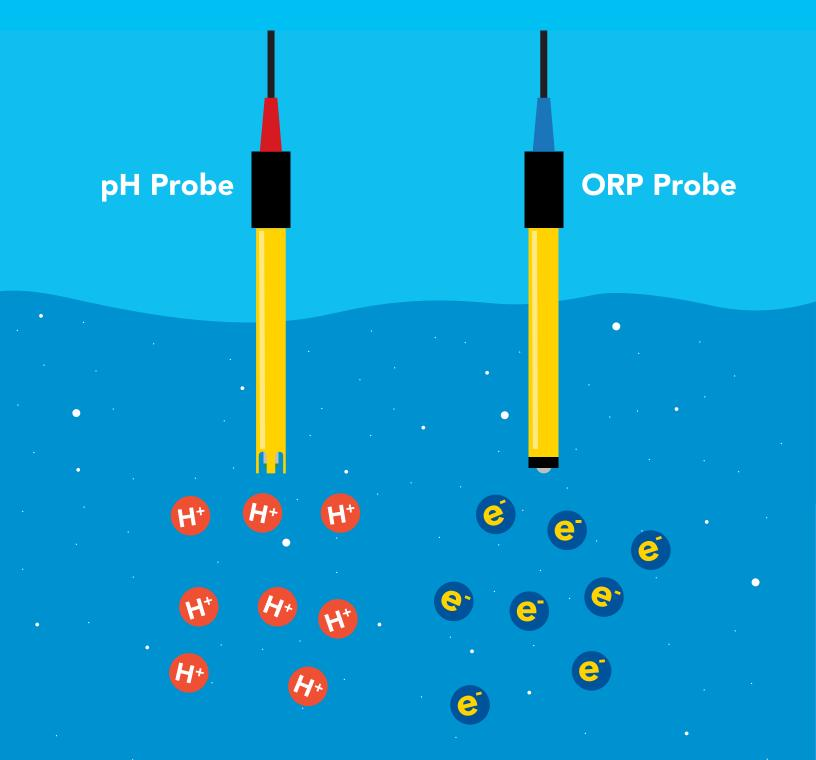
Atlas Scientific LLC, hereby certifies that,



Operating principle

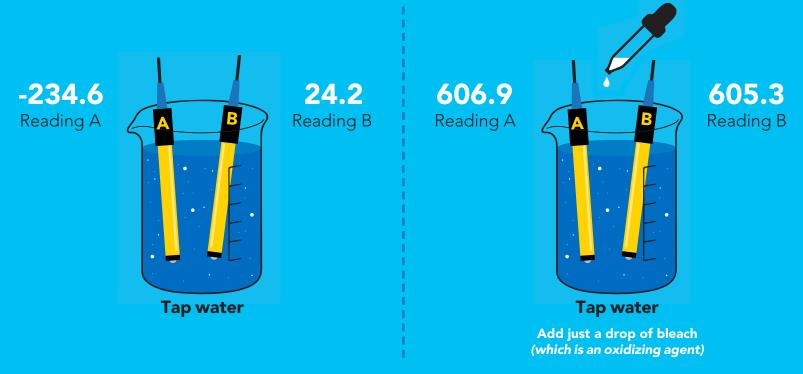
ORP stands for **oxidation/reduction potential**. Oxidation is the loss of electrons and reduction is the gain of electrons. The output of the probe is represented in millivolts and can be positive or negative.

Just like a pH probe measures hydrogen ion activity in a liquid; an ORP probe measures electron activity in a liquid. The ORP readings represents how strongly electrons are transferred to or from substances in a liquid. Keeping in mind that the readings do not indicate the amount of electrons available for transfer.



When reading the ORP of a liquid that has very few electrons available for transfer ORP readings can appear to be inconsistent.


The water is unreactive and has only trace amounts of electron movement. These readings are equivalent to the readings you see with an unconnected multimeter.



An ORP probe has a platinum tip that is connected to a silver wire, surrounded by silver chloride. That silver wire is then connected to a KCL reference solution. Because platinum is an unreactive metal it can "silently observe" the electron activity of the liquid without becoming apart of whatever reaction is occurring in the liquid.



An ORP probe is a passive device that detects a current generated from the oxidation or reduction chemical substances in water. This current (which can be positive or negative) is very weak and cannot be detected with a multimeter, or an analog to digital converter.



Result will Often read zero.

Result will Often read zero.


How often do you need to recalibrate an ORP probe?

Because every use case is different, there is no set schedule for recalibration.

If you are using your probe in a fish tank, a hydroponic system or any environment that has generally weak levels of chemical reactions you will only need to recalibrate your probe once per year for the first 2 years. After that every ~6 months.


If you are using the ORP probe in batch chemical manufacturing, industrial process, or in a solution that is known to have strong chemical reactions, then calibration should be done monthly or in extreme cases after each batch.





DO NOT CUT THE PROBE CABLE WITHOUT REFERING TO THIS DOCUMENT!





ONLY USE SHIELDED CABLES.

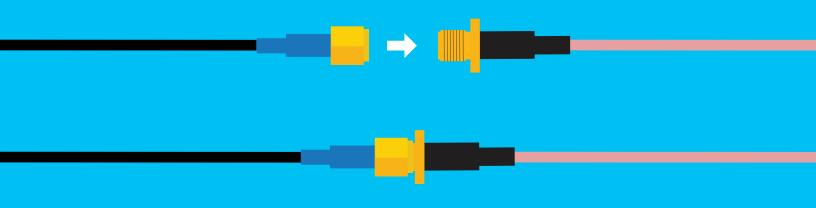


Extending the probe cable length

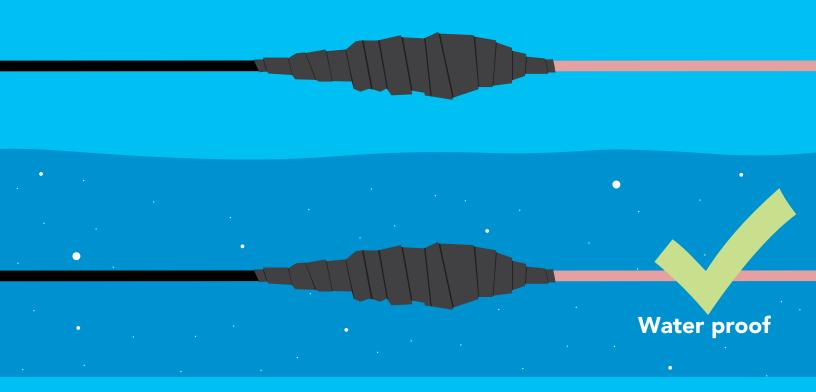
You can extend the cable to greater than 100 meters with no loss of signal. Atlas Scientific has tested up to 300 meters without a problem, however you run the risk of turning your ORP probe into an antennae, picking up noise along the length of your cable.

If you want to extend your cable, we recommend that you use proper isolation, such as the Basic EZO™ Inline Voltage Isolator, or Tentacle Shield. Be sure to calibrate your probe with the extended cable.

Extending a probe cable can be easily done with our **5MA Extension Cable**. Simply connect the SMA end of the probe to the Extension cable, and you are all set.



If you need to water proof a SMA connection, we highly recommend using a product like Coax-Seal to safely cover and prevent any water damage that may occur.

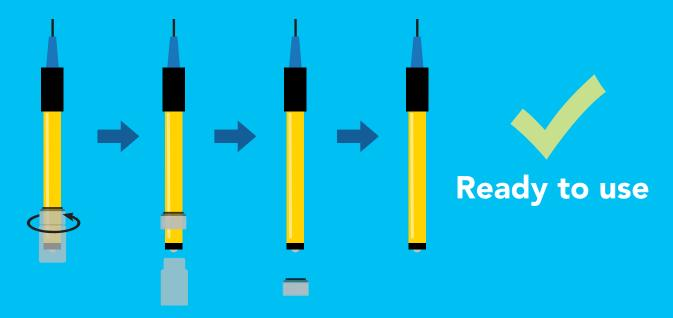




Helpful operating tips

ORP probes must stay wet and cannot be allowed to dry out, this is why every ORP probe is shipped in a plastic soaker bottle containing ORP probe storage solution. The probe should remain in the bottle until it is used. If the probe is used infrequently, the bottle and its solution should be saved and the probe stored inside.

To remove the soaker bottle from the probe, hold the soaker bottle by the cap and turn the bottle until it separates from the cap; Then slide the cap off.



This action will bring solution to the probes surface guicker and improve the speed of response.





Probe cleaning

Coating of the ORP bulb can lead to erroneous readings including shortened span. The by vigorous stirring or by the use of a squirt bottle. Organic chemical, or hard coatings, should be chemically removed. A light bleach solution or even a 5 - 10% hydrochloric acid (HCl) soak for a few minutes, often removes many coatings. Do not use abrasive materials on the ORP probe.



