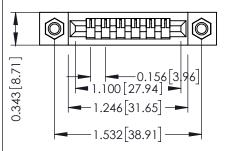
Mounting Option

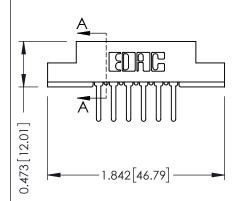
Contact Detail

PC Tail .046x.013(1.17x0.33) - Tail LG=.358(9.09) M3-0.5 Metric Threaded Inserts .156 [3.96] Contact Spacing x .200 [5.08] Row Spacing THIS IS A C.A.D. GENERATED DRAWING DO NOT MAKE MANUAL REVISIONS TO MASTER.



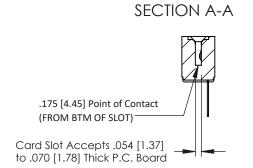
ISSUE NUMBER ORIGINAL 1





See Accompanying Pages for:

- **Contact Bend Details**
- **Mounting Options**



ACAD REFERENCE NO.

NTS

J.LEE

307 Assembly

307 ENG MASTER

OF 3

ISSUE

DATE: AUG. 11/09

DATE:

SHEET

307 / 357 Card Edge Connector DRAWN: Part Number: 307-006-427-107 CHECKED: SCALE: **EDAC INC** THESE DRAWINGS AND SPECIFICATIONS ARE THE PROPERTY OF EDAC INC.,AND TORONTO, ONTARIO SHALL NOT BE REPRODUCED, OR COPIED DRAWING NUMBER CANADA OR USED AS THE BASIS FOR THE MANUFACTURE OR SALE OF APPARATUS YOUR CONNECTION TO QUALITY & SERVICE WITHOUT WRITTEN PERMISSION.



