HAKOFX-901

Battery-powered Cordless Soldering Iron



Battery-powered Cordless Soldering Iron

A wide range of use from hobby to printed circuit boards





Features

Enhanced power with a new type of heating element (compared to existing HAKKO models)

Longer operating life: Approximately 60 minutes with alkaline batteries and approximately 120 minutes with nickel-hydrogen batteries

(Approximately 1.5 to 3 times longer than existing HAKKO models)

Cartridge type for selectable batteries


(Selectable from Alkaline, nickel-hydrogen batteries, etc.)

Enabling simple and quick tip replacement

Suitable for field services



Enhanced power with a new type of heating element (compared to existing HAKKO models)





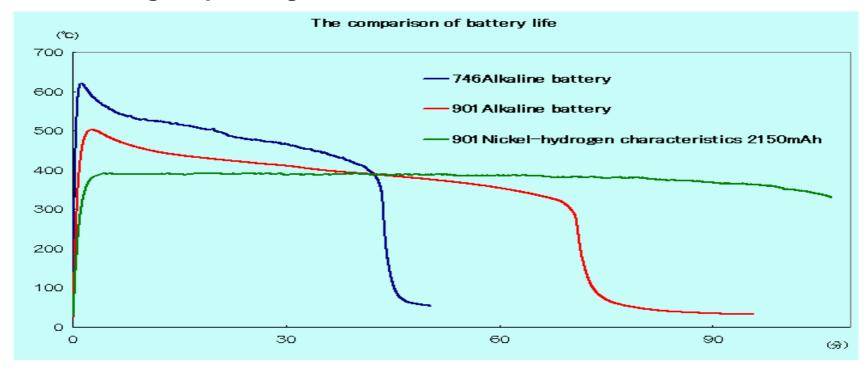
Feasible for 3 consecutive works



Not feasible for consecutive works (Lack of power)



1.5 to 3 times longer operating life






Cartridge type for selectable batteries (Selectable from Alkaline, nickel-hydrogen batteries, etc.)

How to replace the batteries

Slide down the release lever to the "UNLOCK" position and remove the battery housing from the main unit. Place a new battery in the battery housing, insert the battery housing into the main unit, and then slide the release lever to the "LOCK" position.









Simple and quick tip replacement

How to remove the soldering tip

How to attach the soldering tip

Check that the tip has cooled off. Turn the nipple to the left by approximately 90 degrees and pull out the tip from the iron.

Attach the new tip to the iron, insert the nipple into the iron, and then turn the nipple to the right by 90 degrees.







Suitable for field services (Safety design)

The soldering iron is battery operated, requiring no fire. (No lighter is needed.)

Usable in environments where there is a fire ban



Danger

Usable in vehicles







